

DTU & DTV Family

UHF/VHF Digital TV Transmitters



The new benchmark for energy efficiency

DTU & DTV series are UHF/VHF digital TV transmitter family made in Japan on the basis of NEC's advanced technology and knowledge gained throughout NEC's Broadcast product history. In addition to the reliability proven by our accumulated experience and achievements over the years, world's top-level power efficiency beyond 38% in UHF and 46% in VHF would strongly satisfy the demands of customers around the world.

NEC have a rich experience in Doherty technology with its first commercial-based digital TV transmitter with Doherty amplifiers manufactured in 2011 for Tokyo Metropolitan area, achieving significant improvement in power consumption (more than 40% better than the previous model). The DTU & DTV series join the lineup of NEC digital TV transmitters offering three noteworthy features: one step ahead in level of high power-efficiency, sophisticated concept for easier maintenance, and user-oriented design.

OVER 38% (UHF) AND 46% (VHF) OF ENERGY-EFFICIENCY



While increase in electricity tariff is world phenomenon, we, NEC, believe that every user will welcome even a slight increase in energy efficiency. In a comparison between 38% and 32% as one of examples, savings over US\$50,000 in the electricity charge can be achieved through

10-year operation with 10kW output power*1. Moreover, it is, nowadays, important to evaluate products from the viewpoint of environmental impact. More than 200t of CO2 emissions will be saved in a period 10 years with the same conditions *2

Note 1) Electricity tariff is assumed to be \$0.12/kwh Note 2) The emission coefficient is premised as 500kg/kwh.



UHF 15.1kW Dual-Exciter Model (DTU-H10/15R1P)

NEC History

1899

"Nippon Electric Co., Ltd." was established as the first Japan's joint venture with foreign capital, starting mainly with a business of telephones, switching equipment, etc. with the corporate slogan "Better Products, Better Service,".

Broadcast

1934

NEC manufactured the first short-wave radio and middle-wave radio transmitters with the highest level of power potential at that time.



Symbolic Events

1919

The first common-battery switchboards for domestic long-distance toll calls was produced.

1952

NEC awarded Deming Application Prize , a global quality award, as the first communications-industry company.

NEC feel proud to introduce the world-leading energy efficient models of UHF/VHF digital TV transmitters, which certainly make contribution to save electricity cost and the environment. The new DTU & DTV series which are developed based on NEC's original concept and design effectively achieve energy efficiency of more than 38% in UHF and 46% in VHF operation. Through this achievement, all users can fully enjoy the high-grade performance in any channel they need.

TOP-LEVEL OF OPERABILITY & MAINTAINABILITY

The new lineups of NEC digital transmitters bring top-level of operability and maintainability on the basis of the user-oriented design concept particularly focusing on mitigating operators' heavy works. Along with the high energy efficiency mentioned earlier, this is also a key factor to surely cut the running cost.

A power amplifier unit has been downsized and the weight-saving model which reaches around 20kg with the aim to enable the operators to carry out maintenance operation by a single person.

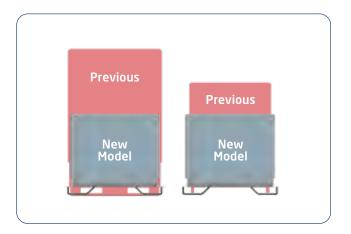


Image 1. Comparison of new-designed PA unit with the former model

This new model certainly makes a great contribution not only to reduce the labor cost for maintenance but also enables ease of operation in case urgent replacement of amplifier unit is required.

Additionally, the PA unit is designed for unlimited channel frequency and therefore the users can own a common PA spare unit in the case of multi-channel operation. Once the alteration of PA unit becomes necessary, the users can simply replace with a spare unit without any other additional process. Neither specific skills nor special instruments would be needed to maintain/replace the PA unit. By virtue of this new design concept, it fulfills the saving of expenditure for spare amplifiers, and what is more, it soundly supports customer's easier operation.

USER-ORIENTED DESIGN

DTU & DTV series are equipped with a user-friendly interface which has been modified on the basis of the past user's recommendations and the concept of human-interface. The improved operation interface at the front panel of the transmitter enables easy-access and easy-management of the most prioritized information to surely support the users' efficient maintenance works. Other than the local operation, the users can check actual status of the equipment through LAN Interface

Software installed in the principal components of TV transmitter*3 can be updated via remote control. This saves the hassle of manually updating the software. Also the users can always enjoy the latest software for the optimum running.

Note 3) Control Unit, Digital Exciter and Power Amplifier.

1956 TV transmitters (Band-I/III) exclusively made in Japan were first delivered to the Japanese



1963 Automatic Program | Control System with relay circuits was supplied and some kept playing a role till the 90's.



1974 NEC released a Frame-Synchronizer as the world's first product and won the 1st Emmy Award.



1980
NEC received the 2nd
Emmy Award for
Digital Video Effect
with the highest
advanced technology
and operability.



1964

NEC-supplied satellite communication facilities were successfully performed at the Olympiad in Tokyo.

Concept of "C&C", integration of Computers and Communications, was first presented at INTELCOM '77.

Apart from the features mentioned earlier, the DTU & DTV series are fitted with some functions worthy to be introduced here.

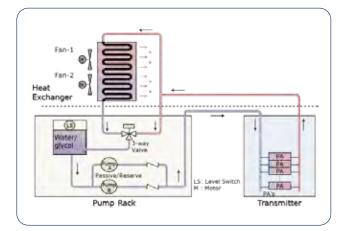


Image 2. Schematic Block Diagram of Loquid Cooling System (with redundancy)

The liquid cooling system, available in NEC's high-power transmitters*4 incorporates an automatic air-purge function that eliminates the need for an external pump to feed the coolant. These features work together to cut noise and installation costs, making the maintenance easier and boosting the reliability. Coolant feeding and dust removal have been greatly simplified by a hybrid closed circuit, ensuring that the coolant remains clean with single or dual pump (selectable) for both internal and external design. Furthermore, a new method adopted on the cooling circuit effectively works at preventing the coolant from oxidation. Thus, the users can be eased by much less periodic exchange of the cooling liquid.

Note 4) The following two models are the liquid cooling types; DTU-H10 (UHF) and DTV-H20 (VHF) series. A new design concept is incorporated in a form to mount exciter and transmitter control unit. Card-type modules with each different function are equipped in a common control box. This renewed implementation method enhances the mounting efficiency inside the transmitter rack, thereby achieving to offer diversified configuration such as multiple transmitters and N+1 redundant system in a single rack.

Besides, this high density solution promotes to reduce the footprint of transmission system. A pump unit can be built in single rack with up to six power amplifiers, and it gives the customers greater savings of installation in space and the installation costs.

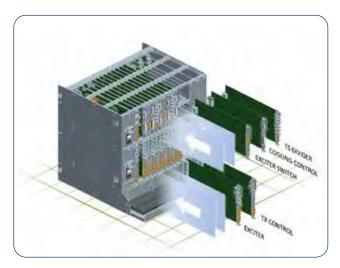


Image 3. System Enclosure with Multi-Functional Modules

1984 NEC announced a Full Solid-State UHF TV Transmitter composed of original transistor amp-circuits.



1997

NEC supplied the first TV transmitter for digital terrestrial service in Europe.

2011

The first commercial-based digital TV transmitter with Doherty amplifiers was manufactured for Tokyo Metropolitan area.



2014

Ahead of others in the world, NEC released FPGA-based Real-Time Encoder for 4K/UHD.



1991

The world's first notebook-sized PC with color LCD was announced.

2010

"Hayabusa", unmanned spacecraft that NEC coordinated its system design, succeeded in bringing asteroid samples back to the Earth

Configuration Table

Liquid-cooled Model

	DTU-H10(UHF)		DTV-H20(VHF)			
PA Quantity	Output power [kW] (AVG) 1) NEC T/TZ/ATSC Doherty/Normal	Output Feeder Size	Output power [kW] (AVG) 1) NEC T/TZ/ATSC Doherty/Normal	Output Feeder Size	Dimensions (H x W x D)	Number of transmitters per rack with MultiTX
1	470-862 MHz 1.30	· 1+5/8"(39D)	170-230 MHz 1.30	1+5/8"(39D) - 1+5/8"(77D)	2000 x 590 x 1000	4
2	2.60		2.60			
3	3.90	3+1/8"(77D) 4+1/2"(103D)	3.90			
4	5.20		5.20			3
5	6.40		6.50			2
6	7.70		7.80			۲
7	9.00		9.10			1
8	10.2		10.4			
9	11.5		11.7			
10	12.7		12.9			
11	13.9		14.2			
12	15.1		15.5			

^{*1:} Single-exciter type is also available The power variations are the same as shown above.

Air-cooled Model

	DTU-M10(UHF)		DTV-M20(VHF)			
PA Quantity	Output power [kW] (AVG) ¹⁾ NEC T/T2/ATSC Doherty/Normal 470-862 MHz	Output Feeder Size	Output power [kW] (AVG) 1) NEC T/T2/ATSC Doherty/Normal 170-230 MHz	Output Feeder Size	Dimensions (H × W × D)	Number of transmitters per rack with MultiTX
1	0.65	7/8"(20D)	0.74		2000 x 590 x 800	6
2	1.30	- 1+5/8″(39D)	1.45	7/8"(20D) 1+5/8"(39D)		4
3	1.90		2.20			3
4	2.50		2.90			2
5	3.20		3.60			
6	3.80	3+1/8"(77D)	4.30			1
7	4.40		5.00			
8	5.10		5.70			

^{*1:} Single-exciter type is also available The power variations are the same as shown above.

Specifications *2

Broadcast Standards*3	cast Standards* ³ DVB-T		ISDB-T/Tb	ATSC		
Output Power	Refer the Configuration Table					
Output Frequency	DTU Series: 470	0 - 862 MHz (Band-IV/V)	DTV Series: 170-230MHz (Band-III)			
Output Impedance	50Ω					
Input	2 x ASI, BNC 75Ω	2 x ASI (TS/T2-MI), BNC 75Ω 2 x IP	2 x ASI, BNC 75Ω	2 x SMPTE310/ASI, BNC 75Ω		
Power Supply Voltage	380/400/415V, 3-phase 4-wire					
Voltage Fluctuation	-15%, +10%					
Power Supply Frequency	50/60Hz +/-2%					
Ambient Temperature Dange	Indoors: 0°C - 45°C					
Ambient Temperature Range	Outdoors: 0°C - 45°C or, -30°C - 40°C (This value is applied for Liquid Cooled Model)					
Relative Humidity (max)	Relative Humidity (max) 90% (no condensation)					

^{*2:} Measured before mask filter.

Standard Performance *4

Broadcast Standards*3	DVB-T	DVB-T2	ISDB-T/Tb	ATSC		
Frequency Stability	\leq +/-2.5 x 10 ⁻⁷ (internal reference use) (it is also possible to lock an external 10MHz reference)					
Amplitude-frequency Response		≤ +/-0.5dB (excluding BPF)				
Bandwidth	6, 7, 8MHz	6, 7, 8MHz	6, 8MHz	6MHz		
Intermodulation Products	< -36dB	< -36dB	< -36dB			
MER (Modulation Error Ratio)	> 32dB	> 32dB	> 32dB			
SNR (Signal to Noise Ratio)				≧ 27dB		
Spurious Emission	≦ -60dBc	≦ -60dBc	≦ -60dBc	FCC Emission Mask with Output Filter		

^{*3:} The latest standards not listed above shall also be complied with as needed.

^{*4:} The values shown above are our standard specifications for practical use and higher performance can be set on request.







ISO 9001 JMI-0119 Broadcast and Media Division



NEC



Safety Precautions

To install, make connections and operate this product, please carefully read and observe instructions, precautions and recommendations in our instruction manuals.

• The Colors in this brochure may differ from those of the actual unit. Designs and specifications of this product is subject to be changed without prior notice.

For additional information: Please contact your nearest NEC sales offices

NEC Corporation Americas and Platform Solutions Division Europe, the Middle East and Africa Division Greater China and Asia Pacific Division Broadcast and Video Systems

pration NEC Europe Ltd.
and Platform Solutions Division Athene, Odyssey Bu

Athene, Odyssey Business Park West End Road, South Ruisilip, Middlesex HA4 60E, United Kingdom Tel: +44-(0)20-8836-2000 Fax: +44-(0)20-8836-2001

NEC Asia Pacific Pte. Ltd.

80 Bendemeer Road #05-01/02 Hyflux Innovation Centre Singapore 339949 Tel: +65-6273-8333 Fax: +65-6271-2088

NEC Latin America S.A.

Avenida Angelica 2197 -10th Floor 01227-200 Sao Paulo, SP, Brazil Tel: +55-(0)11-3151-7000 Fax: +55-(0)11-3151-7199